

Avive AED® Training Pad Installation Guide

IFU-03000 Rev A www.avive.life

Items Needed for Replacement

- · Avive AED® Training Cartridge
- · Avive AED® Training Pad

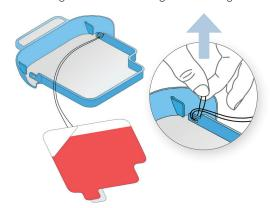
Prepare Cartridge for Pad Swap

- **A.** Remove the Avive AED Training Cartridge from the Avive Connect AED.
- **B.** Pull the blue Training Tray out of the Training Cartridge.
- C. Remove the Training Tray Lid.

1 Loosen Pad String

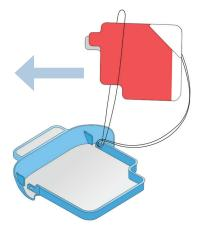
The Training Pads are attached to the Blue Training Tray in the upper right corner of the tray by a black string.

A. Pull up on the small loop created by the black string until the loop grows in diameter enough to fit the Training Pads through.




2 Remove Training Pads

A. Pass the Training Pads through the loop created in Step 2.

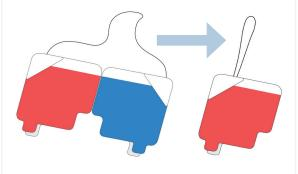


B. Pull the black wire completely out of the hole on the blue Training Tray and discard used Training Pads.



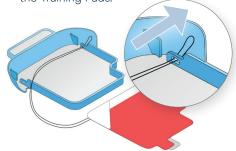
3 Prepare New Training Pads

- **A.** Obtain the new Training Pads and fold the Red and Blue pads so that the artwork on the Training Pads faces the outside.
- B. Locate the center of the black string.



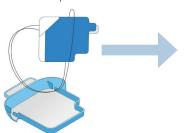
4 Install New Training Pads

- **A.** Pass the center of the black string through the hole on the upper right corner of the blue Training Tray.
- **B.** Pull the black string through enough to create a loop of diameter big enough to fit the Training Pads.

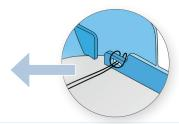


5 Secure New Training Pads

A. Pass the Training Pads through the loop created in Step 7.



B. Pull the black string on the Training Pads until the loop is tight on the blue Training Tray.



Re-Install Training Cartridge

- **A.** Place the black string inside the blue Training Tray.
- **B.** Place the Training Tray inside the white Pad Cartridge.
- **C.** Install the Training Cartridge on the Avive AED.



CAUTION: The Avive Training Cartridge and Training Pads are for training only and can not deliver therapy. It is recommended that the Avive AED® is stored with the Avive Pad Cartridge.



Avive Solutions, Inc.

185 Valley Drive Brisbane, CA, 94005 USA www.avive.life | 1 (800) 489-4428

Patents: www.avive.life/patents